

How to Generate Faculty Employment Contracts in OMNI HR

Instructions for generating faculty employment contracts in OMNI HR are listed below. If a contract contains inaccurate information, please check the faculty member's information in OMNI HR. The system uses information from the *Job Data* screen in OMNI HR to generate the contract. If there is a mistake on the contract, it is probably due to an error on the faculty member's OMNI HR records.

A. System Access

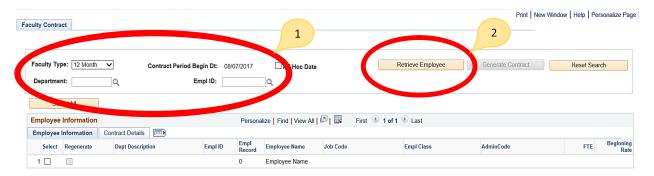
Employees who have the FSU_HR_DEPARTMENT_USER security role can generate faculty contracts in OMNI HR.

B. Generate Contracts

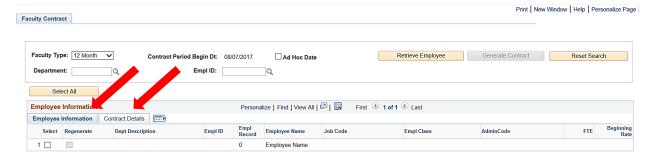
Log into <u>myFSU</u> and navigate to: *HR > Manager Self Service Page > FSU Faculty Contracts > Generate Faculty Contracts*.

Before generating contracts, check that those who need to be in the approval workflow are properly identified (see Section E, Approval Workflow, below).

- 1. Select a **Faculty Type**, (12-month, 9-month, or 10-month) using the drop down menu. Enter a **Department ID** or the faculty member's **EMPLID**.
- 2. Click **Retrieve Employee** to populate the employee data.



Employee information is displayed on two different tabs: Employee Information and Contract
 Details. Review and verify that information on both tabs is correct BEFORE creating the contract,
 as the resulting contract will be based on the data displayed. The data is pulled from the faculty
 member's Job Data screen and Tenure Data in OMNI HR as of the Contract Begin Date.



Special Conditions can be added to the contract. Click on the Contract Details tab and select the
appropriate special condition from the drop down box. Three of the available options, Reports
to President, Reports to Provost, and Soft Money Funded, will auto-populate standard
language onto the contract. The last option is Others, which allows you to enter specific text
that may be unique to the faculty member.

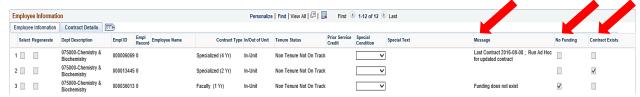


- For a "Regular" contract run: the Contract Period Begin Date displayed is based on the first day of the academic year for the Faculty Type selected, (12-month, 9-month, or 10-month), using the current fiscal year.
 - Once you have reviewed the data for accuracy and added any special conditions, select
 faculty members individually or select the entire list with the Select All button, then click
 Generate Contract for the contracts to be created.
 - A Selected Contracts are being Generated message will display to indicate the process is running. It may take a few minutes for the process to complete depending on the number of contracts being generated. A notification email is sent when the contracts have been successfully created. You may work on other things in the meantime, including generating additional contracts for a different group of faculty members.

Note: Contracts are not automatically routed for approval when generated. Once created, the contracts will need to be reviewed for accuracy and then submitted for electronic signatures (see Section C, Submit Contracts for Approval, below).

- If a contract cannot be selected/generated, click on the *Contract Details* tab and check the last three columns for a possible explanation.
 - Message Any displayed comment will provide the reason a contract cannot be generated and may possibly provide further instruction.
 - No Funding The box under this column will be checked if the faculty member does not have sufficient funding approved in OMNI HR to pull the contract as requested.
 - Contract Exists If a contract has already been generated for the Contract Period Begin
 Date, the faculty member's name will be a hyperlink and the box under this column will be
 checked. The department representative can use the hyperlink to access the contract

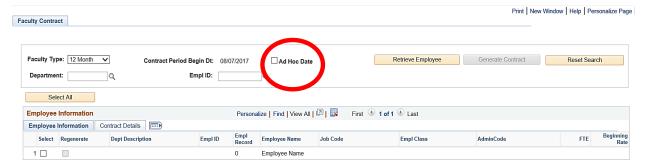
document or can access it by logging into <u>myFSU</u> and navigating to: *HR > Manager Self Service Page > FSU Faculty Contracts > View Contract*.



For an "Ad Hoc" contract run: An ad hoc contract run will most often be used to pull updated
contracts that reflect salary increases for specialized faculty members on four-year contracts
that were last generated in the previous year. However, an ad hoc contract run will also be
required when a faculty member is hired or has a data change with an effective date that is after
the start of the current academic year.

Note: An "Ad Hoc" contract run should **not** be used when generating updated contracts that reflect salary increases implemented by the University during the fall semester. Once all applicable increases have been implemented, a "Regular" contract run should be completed again by selecting the **Regenerate** option that becomes available once the first contract has been fully approved.

- The steps for generating an ad hoc contract are almost the same as those for a regular contract run with one exception explained below.
- Before clicking Retrieve Employee to populate the employee data, you will need to manually enter the contract date rather than use the automatically generated Contract Period Begin Date.
- Click the Ad Hoc Date button, which allows for a user-entered date. The date entered should be the date of the data change that gave rise to the need for an updated contract. A contract should be generated for the balance of the contract year (contingent on the existence of funding, where applicable).



C. Submit Contracts for Approval

Log into <u>myFSU</u> and navigate to: *HR > Manager Self Service Page > FSU Faculty Contracts > View Contract.*

Generated contracts can be found individually by searching for a specific Employee ID, or a
department number can be entered to find the contracts for an entire group.

View Contract Enter any information you have and click Search. Leave fields blank for a list of all values Find an Existing Value ▼ Search Criteria Contract Number = ~ Empl ID begins with 🗸 Empl Record = Name begins with 🗸 Employee Type = ~ Begin Date Contract Status = ~ Department begins with > ☐ Include History ☐ Case Sensitive Search Clear Basic Search 🖾 Save Search Criteria

- Before taking action, perform a thorough review to make sure the contract reflects information consistent with the employee data that was displayed on the tabs. After verifying that the contract is correct, click on the **Submit** button under the contract, to route for approval.
- If a contract contains errors, click on the Cancel Contract button, and before regenerating the
 contract, submit a request for the necessary corrections to be made in the faculty member's Job
 Data screen and/or Tenure Data in OMNI HR.



D. Contract Data and Verbiage

Contract data and terms (verbiage) will be different for different types of faculty members. This means you must carefully check every contract for accuracy, paying special attention to possible variations. Please see the attached *Faculty Contracts Reference Chart* for the proper length of contract associated with specific faculty job codes.

- <u>Non-Specialized Faculty</u> This contract requires the faculty member be in active status and have active funding. If there is no funding, this will be indicated on the *Generate Faculty Contracts* page under the *Contract Information* tab, and you will not be able to select that faculty member for the contract generation process.
- <u>Specialized Faculty (Level 1, Single year)</u> This contract also requires the faculty member be in active status and have active funding. For specialized faculty on single year, "soft money" funded appointments, the contract dates will be based on the available funding currently reflected in OMNI HR. If additional funding has been submitted and approved, a new contract will need to be generated to show the extended appointment dates.
- <u>Specialized Faculty (Level 2/3, Multi-Year)</u> Level 2 and Level 3 specialized faculty (i.e., Teaching Faculty II and Teaching Faculty III) receive multi-year appointments (MYAs).

- Level 2 specialized faculty will be on two-year contracts and will receive a new contract each academic year, effectively providing a "rolling" two-year contract.
- Level 3 specialized faculty will have a four-year contract, which will only be extended biennially (every other year).

In these cases, a comment will appear in the *Contract Information* tab indicating that the faculty member received an extended 4-year contract in the previous year and provide instruction to *Run Ad Hoc for updated contract*. No new contract could be generated via the "Regular" run where this is indicated. **NOTE:** If a faculty member receives an increase before a "renewal" contract year, the ad hoc process should be used to issue an updated contract. This contract will only reflect the remaining time left of the current contract.

• <u>FSUS Faculty (Dept. 131000)</u> – This contract requires that the employee be in active status and have active funding. Section 6 of this contract has different options than the other faculty types. FSUS faculty contracts will have different verbiage for some provisions, depending on whether the employee is <u>In-Unit</u> or <u>Out-of-Unit</u>.

E. Approval Workflow

- All contracts (other than FSUS, Dept. 131000) route for approval to the <u>individual indicated as</u>
 <u>the primary DDDH</u> for the faculty member's department on the **FSU Department**
 Representatives Table in OMNI HR, before routing to the faculty member for acceptance. Department representatives can update the primary DDDH field in the table by following these <u>instructions</u>.
- FSUS (Dept. 131000) contracts route for approval to the-individual with an Admin Code of 'U1" Dir-University School, before routing to the faculty member for acceptance.
- If no individual is marked as the primary DDDH on the **FSU Department Representatives Table**, the contract routes to the faculty member's supervisor for approval, before routing to the faculty member for acceptance.
- The first approver (Primary DDDH or Supervisor) can approve or deny the contract. If denying, the first approver is required to enter reason for the denial. If a data issue was found on the contract that led to the denial, the problem can be indicated and a new corrected contract can be generated after the data issue is corrected.
- Email notifications and OMNI HR worklist entries are created when a contract is routed to a user for action. When a contract is fully executed (approved and signed by the faculty member), an email notification goes to the department representative that originated the contract. If denied, an email notification goes to the department representative (originator). A reminder email is sent to the faculty member and the originator if no action is taken on the contract after 7 days.
- Contracts will automatically populate to the faculty member's personnel file once they are fully approved and signed electronically.

F. View (and Approve) Contract Pages

Employees who have the **FSU_HR_DEPARTMENT_USER** security role in OMNI HR can access any contract they created.

A contract can be accessed directly using the link provided in the email notification received by a user when a contract has been routed to them for action. Otherwise, contracts can be found using the following OMNI HR navigations:

- To view contracts: Log into <u>myFSU</u> and navigate to: HR > Manager Self Service Page > FSU
 Faculty Contracts > View Contract.
- To approve contracts:
 - DDDH Approval Log into myFSU and navigate to: HR > Manager Self Service Page >
 FSU Faculty Contracts > Approve Contract. Users will only see contracts that are
 pending their approval in their queue.
 - Faculty Member Approval Faculty members can view and/or accept their <u>own</u> contracts by logging into <u>myFSU</u> and navigating to: <u>HR > Employee Self Service Page > FSU Faculty Contracts</u>.
- The Contract has a Print from Page option to enable the faculty member and department representative to print. The electronic signature fields are not populated until AFTER approval actions are taken.